Nuclear Seawater Desalination Plant Coupled with 200 MW Heating Reactor

JIA Haijun, ZHANG Yajun
Institute of Nuclear Energy Technology (INET)
Tsinghua University, Beijing, PR. China
jiaha@tsinghua.edu.cn

ABSTRACT

Feasibility study on nuclear seawater desalination plant in which a 200 MW nuclear heating reactor (NHR-200) couples with MED processes has being finished at Institute of Nuclear Energy Technology (INET) of Tsinghua university in China, the Chinese government has agreed to built the kind of nuclear seawater desalination plant in Shandong peninsula of China. Two different kinds of MED processes, high temperature stacked VTE-MED and low temperature horizontal tube MED-TVC, have been investigated and compared, the capacities of the fresh water production are 160,000 m3/d and 120,000 m3/d respectively. Based on the result of feasibility study the VTE-MED plant shown a better economic competition than the MED-TVC, but not on the technology maturity for a so large nuclear desalination plant. The two kinds of different nuclear desalination schemes and the primary economic results on them are presented in the paper.

1. BACKGROUND

With the rapid economic and social development, China is nowadays also facing severe problems of fresh water shortage, particularly in north China. The Chinese government pays a lot of attention on the fresh water shortage problems and has initiated a very large water transfer engineering, namely transferring south China water to north China through three different man-made canals located in eastern, middle and western China separately. In fact, the construction engineering of middle way has been started and Beijing can obtain some water from the canal during the period of 2008 summer Olympic Games. Although the engineering is very grand and ambitious, it can not solve all fresh water shortage problems in north China, not even to say the possible high water price.

Along the eastern coast of China, there are a lot of metropolitan and middle side cities, such as Tianjing and its neighbor city Beijing, Dalian in Liaodong peninsula, Yantai and Qingdao in Shandong peninsula, all of them have the fresh water shortage problems and are eager to use desalination technology to solve or alleviate the fresh water shortage problems.

In addition, many Chinese coastal power plants also have shown very strong interest to use the desalted seawater as power plant feed water. The Dagang power plant in Tianjing city has the longest history to use the desalted seawater as its boiler feed water in China, its 3,000 m³/d MSF unit imported from USA has been operated for over 10 years. On June 4 of 2004, a MED-TVC unit of 3,000 m³/d fresh water production capability made in China has been tested in Huangdao power plant. Sidem built a four effect MED-TVC desalination unit for a power plant in Hebei province. All above mentioned thermal way seawater desalination projects, not to say the more rapidly developing membrane seawater desalination, are just a few representative projects for a booming desalination market in China.

Under the background of severe water shortage problems, Shandong nuclear seawater desalination project has been agreed by Chinese government as a new technology demonstration project and the feasibility study report on the project has been finished at INET and the final report will be submitted to the Chinese government after the further optimum study. The comparative investigation of two cases, respectively coupling the NHR-200 with vertical tube evaporator VTE-MED or with horizontal tube evaporator MED-TVC, has been carried out and the paper summarizes the two kinds of seawater desalination plants and compares the preliminary economic analysis results [1].

2. NHR-200 NUCLEAR HEATING REACTOR

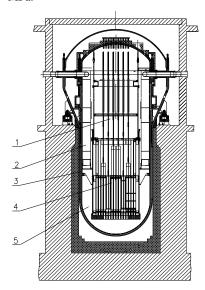
The 200 MW nuclear heating reactor was developed at INET of Tsinghua University in China after a 5 MW testing nuclear heating reactor was successfully constructed and safely operated at INET in 1989.

Both the tested 5 MW nuclear heating reactor and the 200 MW commercial demonstration heating reactor are water cooled, integrated, full-power natural circulation reactors with passive safety features^{[2] [3]}. The double-layer steel pressure vessel and containment vessel and other very good safety characteristics guarantee no unplanned release of radioactive materials to environment or to the equipment connected to it.

The main structure of NHR-200 is shown in Fig. 1. Reactor core and several same main heat exchangers are arranged inside the pressure vessel, the core is located in the lower part and the main heat exchangers are set in the annular space between the pressure vessel and the riser on the upper part of the pressure vessel.

The NHR-200 is a heat dedicated reactor, its main parameters are listed in Table 1. The pressure of main loop is 2.5 MPa.

As the main energy source of seawater desalination equipment, the motive steam used in desalination process will be obtained from steam generators in the intermediate circuits between reactor and final steam consumer, the parameters of the motive steam are as following: the pressure is 0.25 MPa, the saturated temperature is 127, and the mass flow rate is 330 t/h. The heat transferring medium in the intermediate circuit is also water, its pressure is 3.0 MPa.



Vessels

Exchangers

Riser

Heat

- Reactor core

Figure 1: Cross-sectional view of NHR-200

Table 1. Main Design Parameters of NHR-200

Parameter Name	Unit	NHR-200
Thermal Power	MW	200
Pressure	MPa	2.5
Core inlet / outlet temperature		140 / 210
Intermediate circuit pressure	MPa	3.0
Intermediate circuit temperature		95 / 145
Steam mass flow rate at exit of intermediate circuit steam generator	t/h	330
Steam Pressure at exit of intermediate circuit steam generator	MPa	0.25
Steam temperature at exit of intermediate circuit steam generator		127

About 15 years operation experiences and some safety characteristics tests carried out on the 5 MW testing nuclear heating reactor show that it is safe and possible to construct nuclear heating reactor near the civil living district as heating source or to use it as the power source for seawater desalination.

3. COUPLING BETWEEN NHR-200 AND **DESALINATION SYSTEMS**

Because the NHR-200 is a heat dedicated single purpose reactor and is only operated in a heat mode, so it can not be used as the power source for reverse osmosis (RO) process. On the other hand, the high energy consumption rate of multi-stage flash (MSF) process make it not be the best choice for the newly developing large scale seawater desalination plant. Considering potential huge advantage and rapid development and improvement in multi-effect distillation (MED) technology^[4], such as low energy consumption rate, a large amount of experience of construction and operation, very good expression on corrosion, scaling and fouling, and its higher operation flexibility in different loads, the MED processes were chosen as the desalination process in China Shandong nuclear seawater desalination plant.

The high efficiency and safety are main factors when the optimal coupling between the NHR-200 and desalination equipment is taken into account, so the following basic requirements must be satisfied:

- The nuclear energy should be transferred to desalination equipment in a high efficiency
- The product water of the desalination equipment should not be contaminated by radioactive materials released possibly from reactor
- The desalination equipment should not induce additional safety measures on reactor

The steam generators installed in the intermediate circuit contributes a lot for the above mentioned basic coupling requirements. The reactor primary heat exchangers and the steam generators supply two steel barriers between the reactor and desalination equipment to prevent radioactive contamination of product water. The first effect of the MED desalination equipment is also a safety barrier because either the motive steam supply circuit is a closed loop (in VTE-MED case) or the product water condensed in the first effect will not be added to the next effect (in MED-TVC case). In VTE-MED case all condensate in first effect will be pumped back to the steam generator as its feed water. In the MED-TVC case, part of condensate will be pumped back to the steam generator and the excess condensate will be accumulated and not used as the portable water.

In addition, the pressures in the intermediate circuit is higher than the primary circuit pressure, so even in the case of breaking heat transfer tubes or tube sheet of the primary heat exchangers, the contaminated reactor coolant would not leak into the intermediate circuit and motive steam circuit.

The real changing load tests done on 5 MW testing nuclear heating reactor shown that even under the loss of the steam load the nuclear heating reactor had a very good safety characteristics and its power level could be decreased automatically in short $time^{[5][6]\hat{7}]}$. This result shows that the desalination plant would not result in heating reactor safety problem even in the accident that the desalination equipment results in the rapid valve closing action of motive steam supply system of the desalination equipment.

4. VTE-MED DESALINATION PLANT

One scheme of the Shandong nuclear seawater desalination plant is the high temperature VTE-MED desalination units coupled with NHR-200, the schematic diagram of coupling scheme, NHR-200 and VTE-MED process is shown in Fig. 2. The rated fresh water production capacity of the total desalination plant would be 160,000 m³/d. In the design there are two units, every one has the fresh water production capacity of 80,000 m³/d. The two units share one feed water supply system and brine outflow system.

For every unit under rated design condition the raw seawater at 20 is screened and divided into two parts, one part is introduced to the trim condenser in order to condense excess vapor in summer, the other part is used as feed water of the desalination unit. The feed water is mixed with sulfuric acid to release carbon dioxide in a decarbonation column and then pass through final condenser, in the final condenser the seawater is warmed to about 28 , the warmed feed water will spray into a vacuum deaerator in order to fully release the oxygen, the deaerator is connected with the vacuum ejectors of the desalination system. At last the feed water becomes make-up water to the evaporators in the concrete towers.

The vacuum system under normal operation condition of the desalination plant is composed of multi-stage steam ejectors with inter-stage and after-stage condensers, the multi-stage ejectors will use steam from steam generator of NHR-200 as their motive steam. During start-up of the desalination plant a middle pressure steam ejector will be used for initial evacuation, the middle pressure steam with 1.0 MPa pressure is from auxiliary boilers which also are the energy source of the desalination plant during the refueling period of the NHR-200.

The waste brine from the last effect of the VTE-MED plant will have a salt concentration about three times that of seawater, a temperature of about 35 , and a flow rate of about 90,000 m^3/d . But the temperature and salinity of brine will lower greatly after it is blended with the trimm condenser cooling flow and vacuum system cooling water, so its heat and high salinity impact on environment can be decreased substantially. The total dissolved solid (TDS) of the distillate from the desalination plant will less than 20 ppm, so it will be blended with other high salinity potable water before it is distributed into portable water system. The simple post treatments include adding oxygen and chlorine and contact distillate with lime.

Because the thermal parameter coupling between the high temperature VTE-MED process and the NHR-200 is very good, it leads to a high efficiency of energy utilization and the high performance ratio (GOR) of 22 in the kind of integrated desalination plant. The main part of a VTE-MED desalination unit is three concrete towers and evaporator-preheater tube bundles in towers. The towers are used as evaporator shells and each tower is constituted by dual cylinders and connecting floors, the inner diameter of the outside cylinder is 20 meters and the outer diameter of the inner cylinder is 10 meters, the total height

of the tower is about 90 meters. Each concrete tower is separated into 10 - 11 floors and there are holes on floors, the annular spaces formed by two floors and cylinder walls are the volumes to install evaporator-preheater tube bundles which are installed vertically in floor holes in lines. There are 32 effects for every unit and 7 bundles in parallel for every effect, each effect occupies 7 meters of height.

The heat transfer tubes of evaporators are double-fluted stainless steal tubes (flutes along axial direction) with 50 cm in average diameter and 4.8 m in length. The smaller diameter smooth tubes in central region of evaporator-preheater bundles constitute the preheater bundles.

The top sheet and watertight skirt around its perimeters form a receiving pond for brine and vapor leaving from the effect above, and it is also a feed water reservoir for the tubes below because the floor of the pond is the top of the tube bundle below. There is a multi-hole orifice plate in the bottom of the pond which is the key part to control the brine flow into the tubes below according to the required pressure and static head difference between the effects.

The treated warm make-up leaving from the deaerator is pumped upward into a series of make-up preheater bundles joined one by one in three towers, the temperature will be increased to the designed value 115 when make-up arrives to the top of the tower 1. The make-up is then distributed to the tubes of the top effect, where the make-up absorbs the heat from the motive steam on the other side of the tubes and forms rapidly moving vapor in the center of the tube. As mentioned before, the motive steam with 125°C of temperature and 0.24 MPa pressure is from the intermediate steam generator of nuclear heating reactor. The condensate collected in first effect is returned to the steam generator as its feed water.

In the effects below, the brine entered the double-fluted tubes will move down inside the walls in thin film, the process happened in first effect will repeat again and again. The two-phase flow mixture falls into brine ponds below each bundle, vapor will be separated from the pond and flows to the outside of the tube bundles after passing through demisters installed along the upper rim of the pond, the separated vapor becomes the heating steam for the bundle below.

In each effect the condensate collected on the lower tube sheet is the product fresh water of the effect and is passed through a trap to the lower pressure effect below and releases some flashing heat there.

The process described above will repeat in each effect and the brine leaves the final condenser and be pumped to the plant outflow system. The combined distillate at about 30 is pumped to a post-treatment facility.

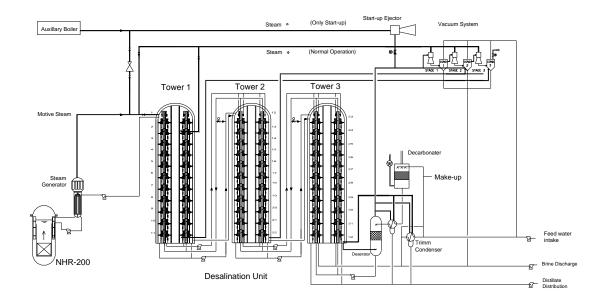


Figure 2: Schematic diagrams of coupling scheme between NHR200 and VTE-MED process

4.1 MED-TVC Desalination Plant

Another scheme of the Shandong nuclear seawater desalination plant is the NHR-200 coupling low temperature MED with thermo-compressor, the schematic diagram of coupling scheme, NHR-200 and MED-TVC process is shown in Fig.3. In this scheme, taking account of the maturity of low temperature horizontal tube MED process in which top brine temperature usually is less than 65 $\,$, the NHR-200 will couple with four same MED-TVC units. The production capacity of each unit is $30,000~\text{m}^3/\text{d}$, and the total capacity is $120,000~\text{m}^3/\text{d}$.

Each unit consists of 14 effects, a final condenser and preheaters. The first 6 effects will work with thermo-compressor which absorbs about 65 t/h of vapor produced in the 6th effect, the saturated motive steam of thermo-compressor has 82.5 t/h of mass low rate and 0.24MPa pressure which is from the steam generator in intermediate circuit of the NHR-200. The blended middle pressure steam then will be pressed into the first effect. After releasing heat and condensed into distillate, part of the condensate in the first effect is pumped back to the steam generator of NHR-200 as its feed water, and excess distillate will be pumped to other place in order to avoid the possible contamination of potable water from the NHR-200.

The four units share one feed water supply system and one brine outflow system. Under rated design condition the raw seawater at about 20 is screened and mixed with antiscale additive and then make-up passes through the final condenser, in the final condenser it is warmed to about 29 . At last the make-up is sprayed on evaporator heat transfer tube bundles in every effect, corresponding to the different effect temperature the make-up needs to be preheated to different temperatures by means of different number of preheaters before it is sprayed on tube bundles.

In winter the feed water will not only pass through the final condenser but also flow through distillate and brine heat recover exchangers in order to be warmed to the required make-up temperature. On the other hand, in summer when the seawater temperature is higher than the rated design value, the feed water flow rate is larger than make-up flow rate and part of them will be discharged as rejecter after it passes through the final condenser and condenses the excess vapor produced in the 14th effect.

In order to avoid a middle pressure fossil fuel auxiliary boiler, water eject pumps are used as the vacuum pumps both in start-up period but also during the normal operation conditions. The water eject pumps are divided into four groups, first group has two water eject pumps and are only used during the start-up, other three groups of water eject pumps are used to deaerate the non-condensable gas from 6th effect, 14th effect and the final condenser during the normal operation.

Because the motive steam temperature from the steam generator is 127 and much higher than the required heating steam temperature in the first effect (about 65), thermal parameter coupling between the MED-TVC process and the NHR-200 is not the best, moreover, there are less number effects in MED-TVC scheme than in VTE-MED scheme, all these result in lower efficiency of energy utilization and the lower GOR of 15 in the kind of integrated MED-TVC desalination plant.

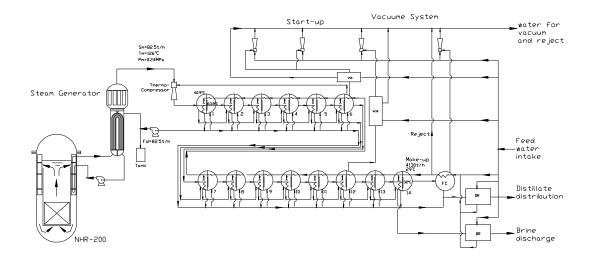


Fig. 3 Schematic diagrams of coupling scheme between NHR200 and MED-TVC process

4.2 Technical Scheme and Economic Comparison

Technical and economic analysis of the Shandong nuclear seawater desalination plant was finished recently, two schemes coupling NHR-200 with VTE-MED or MED-TVC desalination systems were evaluated respectively. The VTE-MED process is similar to one for Southern California in many sides^[8], the MED-TVC process will be a commercial maturity technology.

All manufacturing and construction work of the NHR-200 can be done based on Chinese local technology, based on the quotations from Chinese vendors, including the original nuclear fuel its direct capital cost is about USD65 million, NHR-200 will contribute $30 \sim 35$ % of the total water price.

The engineering construction schemes for the two kinds of desalination plants are different. For the VTE-MED case only the double-fluted tubes will be imported from international market, and other main work, such as fabricating of evaporator-preheater bundles, construction of the concrete towers, erection of the plant, civil work, seawater intake and brine outflow engineering etc., will be based on Chinese company and finished in China. For the MED-TVC case, taking account of the experiences and maturity of the abroad suppliers all main desalination equipment will be imported as a lump sum from abroad market, only site preparation work, civil work, seawater intake and outflow engineering work will depend on Chinese companies.

Direct capital costs for two schemes are different, VTE-MED scheme is more expensive than MED-TVC scheme. Indirect capital costs are calculated based on certain proportion of the direct capital costs. Taking account of different impact factors, the cost price range of product water of the Shandong nuclear seawater desalination plants is USD 0.65 ~ 0.85/m3 for above two schemes, and the water price of VTE-MED scheme is a little cheaper than one of MED-TVC scheme.

Effect analysis of several sensitivity parameters on water prices shown that the total desalination plant investment is the most sensitive parameter on the water cost because the bank loan is not the main part of the investment.

5. CONCLUSTION

The feasibility study on China Shandong nuclear seawater desalination plant which couples a 200 MW nuclear heating reactor with VTE-MED or MED-TVC processes has been finished at INET of Tsinghua University.

NHR-200 is a single-purpose thermal dedicated integrated reactor developed at INET, the heat produced from NHR-200 will be transmitted to the desalination units through three circuits which provide sufficient safety barriers to the produced water.

The VTE-MED scheme and the MED-TVC scheme can supply 160,000 m³/d and 120,000 m³/d desalted water respectively. For the VTE-MED case only the double-fluted stainless steel tubes will be imported from international market, and other construction work can depend on Chinese local company and finished in China. For the MED-TVC case, all desalination equipment needs to be imported as a lump sum from abroad market, only the site preparation work, civil work, seawater intake and outflow engineering work will rely on Chinese companies.

Taking account of different engineering scheme and other factors, the cost price of product water is USD $0.65 \sim 0.85/m3$ for the above two schemes, and the water price of VTE-MED scheme is a little cheaper than one of MED-TVC scheme.

Although the VTE-MED scheme shows economic and production capability advantage comparing with MED-TVC scheme, the fact that there is no experience of such a large scale desalination plant of this type up to now in the world makes it is necessary to do further study and assessments. However, no matter which scheme will be given up the nuclear seawater desalination technology coupling NHR-200 with MED process has shown its huge advantages both in producing fresh water with a competitive cost and in decreasing environmental pollution and greenhouse gas emissions.

6. ACKNOWLEDGMENTS

Information support on the feasibility study of the China Shandong nuclear seawater desalination plant from Germany GFT GmbH and French SIDEM are greatly acknowledged.

7. REFERENCES

- [1] INET, Feasibility study report of Shandong nuclear seawater desalination plant, *INET inner report, Beijing*, 2004. (in Chinese)
- [2] WANG D.Z., Ma C.W., Dong D. and LING J.G., A 5-MW nuclear heating reactor, *Trans. Am. Nucl. Sco.*, 1990, 61 (suppl. 1), 486.
- [3] WANG D.Z., ZHENG W.X. et al., Technical design features and safety analysis of the 200 MW nuclear heating reactor, *Nucl. Eng. Des.* 1993, 143, 1-7.
- [4] AL-SHAMMIRI M. And SAFAR M., Muti-effect distillation plants: state of the art, *Desalination*, 1999, 126, 45~59
- [5] WANG D.Z.; DONG D; ZHENG W.X. et al., The 200 MW Nuclear Heating Reactor and its Possible Application in Seawater Desalination. *Desalination*, 1994, 99(2-3):367~381.
- [6] ZHANG D.F., GAO Z.Y. and SU Q.S., The experimental study of the operation feature at Tsinghua 5 MW test heating reactor, *Atomic Energy Science and Technology*, 1990, 24(6), 37~45 (in Chinese)
- [7] ZHANG D.F., WANG J.M. and LI J.C., Analysis of characteristics and mechanism of self-load-following in NHR-5, *Nuclear Power Engineering*, 1999, 20(5), 385~388 (in Chinese)
- [8] HAMMOND R.P., EISSENBERG D.M., EMMERMANN D.K. et al., Seawater desalination plant for southern California, *Desalination*, 1994, 99, 459~481